## **RECIDIVISM IN ADULT CORRECTIONS** (PERCENT RETURN)

June 19, 2023

RECIDIVISM: RETURN TO CUSTODY FOLLOWING CONVICTION FOR A NEW FELONY OR TECHNICAL REVOCATION OF SUPERVISION AFTER HAVING BEEN RELEASED FROM INCARCERATION THROUGH COMPLETED SENTENCE, RELEASED ON PAROLE, CONDITIONAL RELEASE, OR SPLIT PROBATION SENTENCE. OFFENDERS RELEASED TO A DETAINER, RELEASED IN ERROR, DECEASED, OR TRANSFERRED TO ANOTHER JURISDICTION ARE NOT INCLUDED. AN OFFENDER MAY BE RELEASED MULTIPLE TIMES BUT IS ONLY COUNTED ONCE PER RELEASE YEAR.

## OFFENDERS ARE TRACKED FOR A PERIOD OF TIME FROM DATE OF RELEASE BASED ON THE YEAR OF RETURN:

1st Year Returns: 12 months 2nd Year Returns: 24 months 3rd Year Returns: 36 months 4th Year Returns: 48 months 5th Year Returns: 60 months

RELEASE YR.:	1st Year (2021)	2nd Year (2020)	3rd Year (2019)	4th Year (2018)	5th Year (2017)
Total Population	13.8%	23.5%	30.3%	34.9%	40.3%
State Facilities	9.5%	17.6%	24.9%	28.9%	35.3%
Local Facilities	15.4%	25.4%	32.6%	37.7%	43.3%
Transitional Work Programs	10.2%	19.8%	27.7%	32.1%	36.4%
Blue Walters	12.0%	27.1%	32.1%	37.0%	44.3%
Parole Board Releases	5.2%	7.7%	12.5%	13.7%	22.2%
Sex Offenders	8.8%	14.9%	23.9%	24.6%	29.3%
Education	9.0%	13.7%	21.7%	21.5%	29.0%
Female	8.5%	14.9%	18.6%	22.9%	28.9%
P&P Completions	3.2%	6.2%	8.5%	11.6%	12.9%

## RECIDIVISM IN ADULT CORRECTIONS (TOTAL POPULATION)

June 19, 2023

RECIDIVISM: RETURN TO CUSTODY FOLLOWING CONVICTION FOR A NEW FELONY OR TECHNICAL REVOCATION OF SUPERVISION AFTER HAVING BEEN RELEASED FROM INCARCERATION THROUGH COMPLETED SENTENCE, RELEASED ON PAROLE, CONDITIONAL RELEASE, OR SPLIT PROBATION SENTENCE. OFFENDERS RELEASED TO A DETAINER, RELEASED IN ERROR, DECEASED, OR TRANSFERRED TO ANOTHER JURISDICTION ARE NOT INCLUDED. AN OFFENDER MAY BE RELEASED MULTIPLE TIMES BUT IS ONLY COUNTED ONCE PER RELEASE YEAR.

## OFFENDERS ARE TRACKED FOR A PERIOD OF TIME FROM DATE OF RELEASE BASED ON THE YEAR OF RETURN:

1st Year Returns: 12 months 2nd Year Returns: 24 months 3rd Year Returns: 36 months 4th Year Returns: 48 months 5th Year Returns: 60 months

	Total	1st Year	%	2nd Year	%	3rd Year	%	4th Year	%	5th Year Returns	%
	Releases	Returns		Returns		Returns		Returns			
2008	12,846	2,141	16.7%	3,676	28.6%	4,733	36.8%	5,375	41.8%	5,831	45.4%
2009	12,938	2,087	16.1%	3,729	28.8%	4,625	35.7%	5,197	40.2%	5,623	43.5%
2010	14,760	2,265	15.3%	4,229	28.7%	5,231	35.4%	5,895	39.9%	6,354	43.0%
2011	14,218	2,249	15.8%	4,188	29.5%	5,174	36.4%	5,848	41.1%	6,300	44.3%
2012	14,487	2,343	16.2%	4,254	29.4%	5,249	36.2%	5,877	40.6%	6,323	43.6%
2013	15,246	2,453	16.1%	4,393	28.8%	5,346	35.1%	6,040	39.6%	6,512	42.7%
2014	15,030	2,317	15.4%	4,058	27.0%	5,126	34.1%	5,841	38.9%	6,278	41.8%
2015	14,824	2,194	14.8%	4,193	28.3%	5,360	36.2%	6064	40.9%	6,448	43.5%
2016	13,326	2,045	15.3%	3,738	28.1%	4,749	35.6%	5,225	39.2%	5,496	41.2%
2017	14,460	2,077	14.4%	3,943	27.3%	4,867	33.7%	5,371	37.1%	5,834	40.3%
2018	13,150	1,919	14.6%	3,339	25.4%	4,017	30.5%	4,594	34.9%		
2019	12,973	1,690	13.0%	2,952	22.8%	3,925	30.3%				
2020	10,693	1,211	11.3%	2,509	23.5%						
2021	9,360	1,288	13.8%								

STATE OFFENDERS RELEASED FROM ADULT FACILITIES, LOCAL JAIL FACILITIES, AND TRANSITIONAL WORK PROGRAMS.

## RECIDIVISM IN ADULT CORRECTIONS (STATE FACILITIES)

June 19, 2023

RECIDIVISM: RETURN TO CUSTODY FOLLOWING CONVICTION FOR A NEW FELONY OR TECHNICAL REVOCATION OF SUPERVISION AFTER HAVING BEEN RELEASED FROM INCARCERATION THROUGH COMPLETED SENTENCE, RELEASED ON PAROLE, CONDITIONAL RELEASE, OR SPLIT PROBATION SENTENCE. OFFENDERS RELEASED TO A DETAINER. RELEASED IN ERROR, DECEASED, OR TRANSFERRED TO ANOTHER JURISDICTION ARE NOT INCLUDED. AN OFFENDER MAY BE RELEASED MULTIPLE TIMES BUT IS ONLY COUNTED ONCE PER RELEASE YEAR.

## OFFENDERS ARE TRACKED FOR A PERIOD OF TIME FROM DATE OF RELEASE BASED ON THE YEAR OF RETURN:

1st Year Returns: 12 months 2nd Year Returns: 24 months 3rd Year Returns: 36 months 4th Year Returns: 48 months 5th Year Returns: 60 months

	Total Releases	1st Year Returns	%	2nd Year Returns	%	3rd Year Returns	%	4th Year Returns	%	5th Year Returns	%
2008	3,165	553	17.5%	944	29.8%	1,227	38.8%	1,387	43.8%	1,486	47.0%
2009	3,140	494	15.7%	885	28.2%	1,100	35.0%	1,208	38.5%	1,317	41.9%
2010	3,615	538	14.9%	1,025	28.4%	1,334	36.9%	1,483	41.0%	1,604	44.4%
2011	3,284	468	14.3%	940	28.6%	1,188	36.2%	1,351	41.1%	1,446	44.0%
2012	3,080	441	14.3%	873	28.3%	1,105	35.9%	1,240	40.3%	1,337	43.4%
2013	3,271	444	13.6%	849	26.0%	1,108	33.9%	1,246	38.1%	1,353	41.4%
2014	3,096	407	13.1%	776	25.1%	992	32.0%	1,120	36.2%	1,215	39.2%
2015	3,029	363	12.0%	765	25.3%	1,009	33.3%	1,160	38.3%	1,241	41.0%
2016	2,410	301	12.5%	598	24.8%	790	32.8%	873	36.2%	908	37.7%
2017	2,197	243	11.1%	516	23.5%	650	29.6%	712	32.4%	775	35.3%
2018	2,028	238	11.7%	420	20.7%	509	25.1%	587	28.9%		
2019	2,024	193	9.5%	363	17.9%	504	24.9%				
2020	1,625	124	7.6%	286	17.6%						
2021	1,352	128	9.5%								

STATE OFFENDERS RELEASED FROM ADULT INSTITUTIONS.

## RECIDIVISM IN ADULT CORRECTIONS (LOCAL FACILITIES)

June 19, 2023

RECIDIVISM: RETURN TO CUSTODY FOLLOWING CONVICTION FOR A NEW FELONY OR TECHNICAL REVOCATION OF SUPERVISION AFTER HAVING BEEN RELEASED FROM INCARCERATION THROUGH COMPLETED SENTENCE, RELEASED ON PAROLE, CONDITIONAL RELEASE, OR SPLIT PROBATION SENTENCE. OFFENDERS RELEASED TO A DETAINER, RELEASED IN ERROR, DECEASED, OR TRANSFERRED TO ANOTHER JURISDICTION ARE NOT INCLUDED. AN OFFENDER MAY BE RELEASED MULTIPLE TIMES BUT IS ONLY COUNTED ONCE PER RELEASE YEAR.

## OFFENDERS ARE TRACKED FOR A PERIOD OF TIME FROM DATE OF RELEASE BASED ON THE YEAR OF RETURN:

1st Year Returns: 12 months 2nd Year Returns: 24 months 3rd Year Returns: 36 months 4th Year Returns: 48 months 5th Year Returns: 60 months

	Total Releases	1st Year Returns	%	2nd Year Returns	%	3rd Year Returns	%	4th Year Returns	%	5th Year Returns	%
2008	6,189	1,192	19.3%	1,953	31.6%	2,402	38.8%	2,702	43.7%	2,934	47.4%
2009	6,676	1,190	17.8%	2,015	30.2%	2,533	37.9%	2,858	42.8%	3,067	45.9%
2010	7,764	1,352	17.4%	2,359	30.4%	2,908	37.5%	3,278	42.2%	3,521	45.4%
2011	7,832	1,403	17.9%	2,417	30.9%	3,000	38.3%	3,378	43.1%	3,641	46.5%
2012	8,441	1,546	18.3%	2,618	31.0%	3,246	38.5%	3,629	43.0%	3,903	46.2%
2013	9,052	1,634	18.1%	2,795	30.9%	3,425	37.8%	3,866	42.7%	4,144	45.8%
2014	9,193	1,605	17.5%	2,697	29.3%	3356	36.5%	3,806	41.4%	4,082	44.4%
2015	9,166	1,595	17.4%	2,869	31.3%	3572	39.0%	4,004	43.7%	4,239	46.2%
2016	8,804	1,534	17.4%	2,690	30.6%	3,341	37.9%	3,645	41.4%	3,841	43.6%
2017	9,566	1,566	16.4%	2,851	29.8%	3,469	36.3%	3,822	40.0%	4,145	43.3%
2018	9,051	1,469	16.2%	2,493	27.5%	2,983	33.0%	3,412	37.7%		
2019	9,025	1,337	14.8%	2,260	25.0%	2,945	32.6%				
2020	7,945	1,003	12.6%	2,016	25.4%						
2021	6,950	1,068	15.4%								

STATE OFFENDERS RELEASED FROM LOCAL FACILITIES.

## **RECIDIVISM IN ADULT CORRECTIONS** (TRANSITIONAL WORK PROGRAMS)

June 19, 2023

RECIDIVISM: RETURN TO CUSTODY FOLLOWING CONVICTION FOR A NEW FELONY OR TECHNICAL REVOCATION OF SUPERVISION AFTER HAVING BEEN RELEASED FROM INCARCERATION THROUGH COMPLETED SENTENCE, RELEASED ON PAROLE, CONDITIONAL RELEASE, OR SPLIT PROBATION SENTENCE. OFFENDERS RELEASED TO A DETAINER, RELEASED IN ERROR, DECEASED, OR TRANSFERRED TO ANOTHER JURISDICTION ARE NOT INCLUDED. AN OFFENDER MAY BE RELEASED MULTIPLE TIMES BUT IS ONLY COUNTED ONCE PER RELEASE YEAR.

## OFFENDERS ARE TRACKED FOR A PERIOD OF TIME FROM DATE OF RELEASE BASED ON THE YEAR OF RETURN:

1st Year Returns: 12 months 2nd Year Returns: 24 months 3rd Year Returns: 36 months 4th Year Returns: 48 months 5th Year Returns: 60 months

	Total Releases	1st Year Returns	%	2nd Year Returns	%	3rd Year Returns	%	4th Year Returns	%	5th Year Returns	%
2008	3,036	399	13.1%	764	25.2%	974	32.1%	1,147	37.8%	1,253	41.3%
2009	2,736	328	12.0%	662	24.2%	877	32.1%	990	36.2%	1,096	40.1%
2010	2,957	315	10.7%	679	23.0%	887	30.0%	1,021	34.5%	1,112	37.6%
2011	2,802	306	10.9%	683	24.4%	927	33.1%	1,052	37.5%	1,146	40.9%
2012	2,742	304	11.1%	635	23.2%	862	31.4%	965	35.2%	1,034	37.7%
2013	2,861	325	11.4%	641	22.4%	826	28.9%	947	33.1%	1,034	36.1%
2014	2,847	332	11.7%	654	23.0%	870	30.6%	1,020	35.8%	1,092	38.4%
2015	2,742	273	10.0%	632	23.0%	862	31.4%	996	36.3%	1,067	38.9%
2016	2,274	254	11.2%	535	23.5%	722	31.8%	824	36.2%	873	38.4%
2017	2,849	314	11.0%	664	23.3%	849	29.8%	949	33.3%	1,037	36.4%
2018	2,228	257	11.5%	514	23.1%	630	28.3%	716	32.1%		
2019	2,075	208	10.0%	410	19.8%	575	27.7%				
2020	1,386	118	8.5%	275	19.8%						
2021	1,107	113	10.2%								

STATE OFFENDERS RELEASED FROM TRANSITIONAL WORK PROGRAMS.

## RECIDIVISM IN ADULT CORRECTIONS (BLUE WALTERS)

June 19, 2023

RECIDIVISM: RETURN TO CUSTODY FOLLOWING CONVICTION FOR A NEW FELONY OR TECHNICAL REVOCATION OF SUPERVISION AFTER HAVING BEEN RELEASED FROM INCARCERATION THROUGH COMPLETED SENTENCE, RELEASED ON PAROLE, CONDITIONAL RELEASE, OR SPLIT PROBATION SENTENCE. OFFENDERS RELEASED TO A DETAINER, RELEASED IN ERROR, DECEASED, OR TRANSFERRED TO ANOTHER JURISDICTION ARE NOT INCLUDED. AN OFFENDER MAY BE RELEASED MULTIPLE TIMES BUT IS ONLY COUNTED ONCE PER RELEASE YEAR.

## OFFENDERS ARE TRACKED FOR A PERIOD OF TIME FROM DATE OF RELEASE BASED ON THE YEAR OF RETURN:

1st Year Returns: 12 months 2nd Year Returns: 24 months 3rd Year Returns: 36 months 4th Year Returns: 48 months 5th Year Returns: 60 months

	Total Releases	1st Year Returns	%	2nd Year Returns	%	3rd Year Returns	%	4th Year Returns	%	5th Year Returns	%
2008	105	18	17.1%	34	32.4%	41	39.0%	52	49.5%	55	52.4%
2009	106	13	12.3%	29	27.4%	48	45.3%	49	46.2%	57	53.8%
2010	322	44	13.7%	90	28.0%	121	37.6%	134	41.6%	143	44.4%
2011	360	56	15.6%	110	30.6%	146	40.6%	163	45.3%	176	48.9%
2012	431	65	15.1%	123	28.5%	168	39.0%	193	44.8%	207	48.0%
2013	551	92	16.7%	178	32.3%	215	39.0%	242	43.9%	262	47.5%
2014	446	68	15.2%	137	30.7%	175	39.2%	199	44.6%	211	47.3%
2015	539	73	13.5%	167	31.0%	227	42.1%	259	48.1%	270	50.1%
2016	536	66	12.3%	149	27.8%	194	36.2%	218	40.7%	232	43.3%
2017	585	82	14.0%	178	30.4%	222	37.9%	242	41.4%	259	44.3%
2018	511	67	13.1%	126	24.7%	172	33.7%	189	37.0%		
2019	464	43	9.3%	103	22.2%	149	32.1%				
2020	292	32	11.0%	79	27.1%						
2021	133	16	12.0%								

INCLUDES OFFENDERS THAT PARTICIPATED IN BLUE WALTERS PRIOR TO RELEASE.

<sup>\*</sup>BLUE WALTERS IS A SUBSTANCE ABUSE TREATMENT CENTER

<sup>\*\*</sup>AUGUST 2005 ORLEANS/BLUE WALTERS PROGRAM IN NEW ORLEANS CLOSED

<sup>\*\*\*</sup>TENSAS/BLUE WALTERS PROGRAM OPEN MAY 2004 TO JULY 2006.

<sup>\*\*\*\*</sup>JULY 2006-JULY 2007 BLUE WALTERS PROGRAM TRANSFERRED TO SOUTH LOUISIANA CORRECTIONAL CENTER

## **RECIDIVISM IN ADULT CORRECTIONS** (PAROLE BOARD RELEASES)

June 19, 2023

RECIDIVISM: RETURN TO CUSTODY FOLLOWING CONVICTION FOR A NEW FELONY OR TECHNICAL REVOCATION OF SUPERVISION AFTER HAVING BEEN RELEASED FROM INCARCERATION THROUGH COMPLETED SENTENCE, RELEASED ON PAROLE, CONDITIONAL RELEASE, OR SPLIT PROBATION SENTENCE. OFFENDERS RELEASED TO A DETAINER, RELEASED IN ERROR, DECEASED, OR TRANSFERRED TO ANOTHER JURISDICTION ARE NOT INCLUDED. AN OFFENDER MAY BE RELEASED MULTIPLE TIMES BUT IS ONLY COUNTED ONCE PER RELEASE YEAR.

## OFFENDERS ARE TRACKED FOR A PERIOD OF TIME FROM DATE OF RELEASE BASED ON THE YEAR OF RETURN:

1st Year Returns: 12 months 2nd Year Returns: 24 months 3rd Year Returns: 36 months 4th Year Returns: 48 months 5th Year Returns: 60 months

	Total Releases	1st Year Returns	%	2nd Year Returns	%	3rd Year Returns	%	4th Year Returns	%	5th Year Returns	%
2008		65	7.9%	187	22.7%	256	31.0%	304	36.8%	344	41.7%
2009	601	63	10.5%	135	22.5%	193	32.1%	234	38.9%	257	42.8%
2010	602	41	6.8%	122	20.3%	179	29.7%	209	34.7%	217	36.0%
2011	555	45	8.1%	122	22.0%	168	30.3%	188	33.9%	199	35.9%
2012	825	73	8.8%	176	21.3%	260	31.5%	291	35.3%	318	38.5%
2013	601	50	8.3%	115	19.1%	147	24.5%	181	30.1%	197	32.8%
2014	512	44	8.6%	86	16.8%	125	24.4%	141	27.5%	157	30.7%
2015	425	28	6.6%	66	15.5%	96	22.6%	118	27.8%	125	29.4%
2016	307	13	4.2%	39	12.7%	62	20.2%	75	24.4%	85	6.0%
2017	288	12	4.2%	29	10.1%	43	14.9%	52	18.1%	64	22.2%
2018	475	19	4.0%	43	9.1%	52	10.9%	65	13.7%		
2019	601	19	3.2%	50	8.3%	75	12.5%				
2020	467	7	1.5%	36	7.7%						
2021	306	16	5.2%								

**EXCLUDES: IMPACT GRADUATES** 

## **RECIDIVISM IN ADULT CORRECTIONS** (SEX OFFENDERS)

June 19,2023

RECIDIVISM: RETURN TO CUSTODY FOLLOWING CONVICTION FOR A NEW FELONY OR TECHNICAL REVOCATION OF SUPERVISION AFTER HAVING BEEN RELEASED FROM INCARCERATION THROUGH COMPLETED SENTENCE, RELEASED ON PAROLE, CONDITIONAL RELEASE, OR SPLIT PROBATION SENTENCE. OFFENDERS RELEASED TO A DETAINER, RELEASED IN ERROR, DECEASED, OR TRANSFERRED TO ANOTHER JURISDICTION ARE NOT INCLUDED. AN OFFENDER MAY BE RELEASED MULTIPLE TIMES BUT IS ONLY COUNTED ONCE PER RELEASE YEAR.

## OFFENDERS ARE TRACKED FOR A PERIOD OF TIME FROM DATE OF RELEASE BASED ON THE YEAR OF RETURN:

1st Year Returns: 12 months 2nd Year Returns: 24 months 3rd Year Returns: 36 months 4th Year Returns: 48 months 5th Year Returns: 60 months

	Total Releases	1st Year Returns	%	2nd Year Returns	%	3rd Year Returns	%	4th Year Returns	%	5th Year Returns	%
2008	620	100	16.1%	155	25.0%	195	31.5%	231	37.3%	258	41.6%
2009	620	93	15.0%	153	24.7%	190	30.6%	205	33.1%	229	36.9%
2010	619	92	14.9%	159	25.7%	206	33.3%	234	37.8%	250	40.4%
2011	652	61	9.4%	133	20.4%	181	27.8%	217	33.3%	235	36.0%
2012	603	56	9.3%	121	20.1%	164	27.2%	183	30.3%	201	33.3%
2013	685	74	10.8%	139	20.3%	181	26.4%	201	29.3%	224	32.7%
2014	625	56	9.0%	101	16.2%	131	21.0%	162	25.9%	181	29.0%
2015	629	61	9.7%	108	17.2%	154	24.5%	173	27.5%	194	30.8%
2016	577	49	8.5%	105	18.2%	132	22.9%	150	26.0%	159	27.6%
2017	569	43	7.6%	93	16.3%	137	24.1%	153	26.9%	167	29.3%
2018	517	46	8.9%	77	14.9%	101	19.5%	127	24.6%		
2019	498	46	9.2%	76	15.3%	119	23.9%				
2020	509	34	6.7%	76	14.9%						
2021	490	43	8.8%								

STATE OFFENDERS RELEASED FROM ADULT INSTITUTIONS, LOCAL FACILITIES, AND TRANSITIONAL WORK PROGRAMS.

SEX OFFENS A VIOLATION OF ANY PROVISION OF SUBPART C OF PART II, SUBPART B OF PART IV, OR SUBPART A(1) OR A(4) OF SUBPART V OF CHAPTER 1 OF TITLE 14 OF THE LOUISIANA REVISED STATUTES OF 1950.

# RECIDIVISM IN ADULT CORRECTIONS (EDUCATION)

June 19, 2023

RECIDIVISM: RETURN TO CUSTODY FOLLOWING CONVICTION FOR A NEW FELONY OR TECHNICAL REVOCATION OF SUPERVISION AFTER HAVING BEEN

RELEASED FROM INCARCERATION THROUGH COMPLETED SENTENCE, RELEASED ON PAROLE, CONDITIONAL RELEASE, OR SPLIT PROBATION SENTENCE.

OFFENDERS RELEASED TO A DETAINER, RELEASED IN ERROR, DECEASED, OR TRANSFERRED TO ANOTHER JURISDICTION ARE NOT INCLUDED.

AN OFFENDER MAY BE RELEASED MULTIPLE TIMES BUT IS ONLY COUNTED ONCE PER RELEASE YEAR.

## OFFENDERS ARE TRACKED FOR A PERIOD OF TIME FROM DATE OF RELEASE BASED ON THE YEAR OF RETURN:

1st Year Returns: 12 months 2nd Year Returns: 24 months 3rd Year Returns: 36 months 4th Year Returns: 48 months 5th Year Returns: 60 months

	Total Releases	1st Year Returns	%	2nd Year Returns	%	3rd Year Returns	%	4th Year Returns	%	5th Year Returns	%
2008	1,450	159	11.0%	333	23.0%	454	31.3%	540	37.2%	593	40.9%
2009	1,477	177	12.0%	351	23.8%	483	32.7%	544	36.8%	598	40.5%
2010	1,798	170	9.5%	383	21.3%	548	30.5%	634	35.3%	705	39.2%
2011	1,457	137	9.4%	366	25.1%	490	33.6%	570	39.1%	624	42.8%
2012	1,345	159	11.8%	340	25.3%	483	35.9%	562	41.8%	601	44.7%
2013	1,322	107	8.1%	254	19.2%	348	26.3%	415	31.4%	460	34.8%
2014	1,157	109	9.4%	228	19.7%	313	27.1%	369	31.9%	406	35.1%
2015	1,071	75	7.0%	181	16.9%	263	24.6%	325	30.3%	348	32.5%
2016	878	69	7.9%	165	18.8%	235	26.8%	279	31.8%	300	34.2%
2017	974	65	6.7%	157	16.1%	209	21.5%	239	24.5%	282	29.0%
2018	850	57	6.7%	109	12.8%	144	16.9%	183	21.5%		
2019	792	43	5.4%	104	13.1%	172	21.7%				
2020	729	33	4.5%	100	13.7%						
2021	1353	128	9.0%								

STATE OFFENDERS RELEASED FROM ADULT INSTITUTIONS, LOCAL FACILITIES, AND TRANSITIONAL WORK PROGRAMS THAT HAVE COMPLETED

## **RECIDIVISM IN ADULT CORRECTIONS** (FEMALE RECIDIVISM)

June 19, 2023

RECIDIVISM: RETURN TO CUSTODY FOLLOWING CONVICTION FOR A NEW FELONY OR TECHNICAL REVOCATION OF SUPERVISION AFTER HAVING BEEN RELEASED FROM INCARCERATION THROUGH COMPLETED SENTENCE, RELEASED ON PAROLE, CONDITIONAL RELEASE, OR SPLIT PROBATION SENTENCE. OFFENDERS RELEASED TO A DETAINER, RELEASED IN ERROR, DECEASED, OR TRANSFERRED TO ANOTHER JURISDICTION ARE NOT INCLUDED. AN OFFENDER MAY BE RELEASED MULTIPLE TIMES BUT IS ONLY COUNTED ONCE PER RELEASE YEAR.

## OFFENDERS ARE TRACKED FOR A PERIOD OF TIME FROM DATE OF RELEASE BASED ON THE YEAR OF RETURN:

1st Year Returns: 12 months 2nd Year Returns: 24 months 3rd Year Returns: 36 months 4th Year Returns: 48 months 5th Year Returns: 60 months

	Total Releases	1st Year Returns	%	2nd Year Returns	%	3rd Year Returns	%	4th Year Returns	%	5th Year Returns	%
2008	1,437	169	11.8%	292	20.3%	390	27.1%	455	31.7%	501	34.9%
2009	1,435	138	9.6%	248	17.3%	317	22.1%	363	25.3%	402	28.0%
2010	1,739	163	9.4%	315	18.1%	394	22.7%	453	26.0%	499	28.7%
2011	1,627	169	10.4%	299	18.4%	374	23.0%	432	26.6%	469	28.8%
2012	1,551	181	11.7%	308	19.9%	390	25.1%	445	28.7%	485	31.3%
2013	1,666	174	10.4%	301	18.1%	379	22.7%	441	26.5%	480	28.8%
2014	1,666	161	9.7%	291	17.5%	379	22.7%	441	26.5%	481	28.9%
2015	1,619	165	10.2%	330	20.4%	425	26.3%	475	29.3%	512	31.6%
2016	1,533	166	10.8%	304	19.8%	376	24.5%	413	26.9%	436	28.4%
2017	1,530	159	10.4%	290	19.0%	351	22.9%	398	26.0%	442	28.9%
2018	1,563	164	10.5%	281	18.0%	320	20.5%	358	22.9%		
2019	1,480	128	8.6%	205	13.9%	275	18.6%				
2020	1,103	78	7.1%	164	14.9%						
2021	927	79	8.5%								

FEMALE STATE OFFENDERS RELEASED FROM ADULT INSTITUTIONS, LOCAL FACILITIES, AND TRANSITIONAL WORK PROGRAMS.

## **RECIDIVISM IN ADULT CORRECTIONS** (ALL P&P COMPLETIONS)

June 19, 2023

RECIDIVISM: RETURN TO CUSTODY FOLLOWING CONVICTION FOR A NEW FELONY OR TECHNICAL REVOCATION OF SUPERVISION AFTER HAVING BEEN RELEASED FROM INCARCERATION THROUGH COMPLETED SENTENCE, RELEASED ON PAROLE, CONDITIONAL RELEASE, OR SPLIT PROBATION SENTENCE. OFFENDERS RELEASED TO A DETAINER, RELEASED IN ERROR, DECEASED, OR TRANSFERRED TO ANOTHER JURISDICTION ARE NOT INCLUDED. AN OFFENDER MAY BE RELEASED MULTIPLE TIMES BUT IS ONLY COUNTED ONCE PER RELEASE YEAR.

## OFFENDERS ARE TRACKED FOR A PERIOD OF TIME FROM DATE OF RELEASE BASED ON THE YEAR OF RETURN:

1st Year Returns: 12 months 2nd Year Returns: 24 months 3rd Year Returns: 36 months 4th Year Returns: 48 months 5th Year Returns: 60 months

	Total Releases	1st Year Returns	%	2nd Year Returns	%	3rd Year Returns	%	4th Year Returns	%	5th Year Returns	%
2008	17,321	723	4.2%	1,728	10.0%	2,528	14.6%	3,205	18.5%	3,721	21.5%
2009	18,265	791	4.3%	1,777	9.7%	2,689	14.7%	3,347	18.3%	3,841	21.0%
2010	18,764	755	4.0%	1,774	9.5%	2,672	14.2%	3,363	17.9%	3,918	20.9%
2011	19,271	598	3.1%	1,925	10.0%	2,796	14.5%	3,470	18.0%	3,001	15.6%
2012	19,017	866	4.6%	1,880	9.9%	2,688	14.1%	2,454	12.9%	2,849	15.0%
2013	19,562	858	4.4%	1,837	9.4%	2,738	14.0%	2,423	12.4%	2,844	14.5%
2014	18,420	897	4.9%	1,293	7.0%	1,913	10.4%	2,428	13.2%	2,822	15.3%
2015	18,025	548	3.0%	1,212	6.7%	1,799	10.0%	2,284	12.7%	2,601	14.4%
2016	18,387	619	3.4%	1,308	7.1%	1,929	10.5%	2,325	12.6%	2,589	14.1%
2017	20,188	631	3.1%	1,394	6.9%	1,911	9.5%	2,232	11.1%	2,610	12.9%
2018	27,251	947	3.5%	1,843	6.8%	2,470	9.1%	3156	11.6%		
2019	22,527	636	2.8%	1,202	5.3%	1907	8.5%				
2020	21,461	524	2.4%	1341	6.2%						
2021	19,287	613	3.2%								

## **RECIDIVISM IN ADULT CORRECTIONS** (TOTAL POPULATION - CRIME TYPE)

June 22, 2023

RECIDIVISM: RETURN TO CUSTODY FOLLOWING CONVICTION FOR A NEW FELONY OR TECHNICAL REVOCATION OF SUPERVISION AFTER HAVING BEEN RELEASED FROM INCARCERATION THROUGH COMPLETED SENTENCE, RELEASED ON PAROLE, CONDITIONAL RELEASE, OR SPLIT PROBATION SENTENCE. OFFENDERS RELEASED TO A DETAINER. RELEASED IN ERROR, DECEASED, OR TRANSFERRED TO ANOTHER JURISDICTION ARE NOT INCLUDED. AN OFFENDER MAY BE RELEASED MULTIPLE TIMES BUT IS ONLY COUNTED ONCE PER RELEASE YEAR.

### OFFENDERS ARE TRACKED FOR A PERIOD OF TIME FROM DATE OF RELEASE BASED ON THE YEAR OF RETURN:

1st Year Returns: 12 months 2nd Year Returns: 24 months 3rd Year Returns: 36 months 4th Year Returns: 48 months 5th Year Returns: 60 months

	Total Releases	1st Year Returns	%	2nd Year Returns	%	3rd Year Returns	%	4th Year Returns	%	5th Year Returns	%
2008	12,846	2,141	16.7%	3,676	28.6%	4,733	36.8%	5,375	41.8%	5,831	45.4%
2009	12,938	2,087	16.1%	3,729	28.8%	4,625	35.7%	5,197	40.2%	5,623	43.5%
2010	14,760	2,265	15.3%	4,229	28.7%	5,231	35.4%	5,895	39.9%	6,354	43.0%
2011	14,218	2,249	15.8%	4,188	29.5%	5,174	36.4%	5,848	41.1%	6,300	44.3%
2012	14,487	2,343	16.2%	4,254	29.4%	5,249	36.2%	5,877	40.6%	6,323	43.6%
2013	15,246	2,453	16.1%	4,393	28.8%	5,346	35.1%	6,040	39.6%	6,512	42.7%
2014	15,030	2,317	15.4%	4,058	27.0%	5,126	34.1%	5,841	38.9%	6,278	41.8%
2015	14,824	2,194	14.8%	4,193	28.3%	5,360	36.2%	6064	40.9%	6,448	43.5%
2016	13,326	2,045	15.3%	3,738	28.1%	4,749	35.6%	5,225	39.2%	5,495	41.2%
2017	14,460	2,077	14.4%	3,943	27.3%	4,867	33.7%	5,371	37.1%	5,834	40.3%
2018	13,150	1,919	14.6%	3,339	25.4%	4,015	30.5%	4,594	34.9%		
2019	12,974	1,690	13.0%	2,951	22.7%	3,925	30.3%				
2020	10,692	1,207	11.3%	2,509	23.5%						
2021	9,360	1,288	13.8%								

	1st Year	2nd Year	3rd Year	4th Year	5th Year
	(2020)	(2019)	(2018)	(2017)	(2016)
	PERCENT F	RETURNED WITHIN EAC	H RELEASE CRIME TY	PE (Based on Last Fu	II Year's Returns)
VIOLENT CRIMES:	1.0%	2.2%	3.0%	3.7%	4.2%
DRUG CRIMES:	3.7%	7.9%	10.6%	12.4%	14.2%
PROPERTY CRIMES:	4.0%	7.5%	10.5%	12.9%	14.7%
ALL OTHER CRIMES:	2.5%	5.2%	6.5%	8.1%	8.1%

STATE OFFENDERS RELEASED FROM ADULT INSTITUTIONS, LOCAL FACILITIES, AND WORK RELEASE CENTERS. CRIME TYPE IS THE CRIME THE OFFENDER SERVED TIME FOR AND THEN WAS RELEASED FROM INCARCERATION.

## **RECIDIVISM IN ADULT CORRECTIONS** (TOTAL POPULATION - OFFENDER CLASS)

March 22, 2023

RECIDIVISM: RETURN TO CUSTODY FOLLOWING CONVICTION FOR A NEW FELONY OR TECHNICAL REVOCATION OF SUPERVISION AFTER HAVING BEEN RELEASED FROM INCARCERATION THROUGH COMPLETED SENTENCE, RELEASED ON PAROLE, CONDITIONAL RELEASE, OR SPLIT PROBATION SENTENCE. OFFENDERS RELEASED TO A DETAINER, RELEASED IN ERROR, DECEASED, OR TRANSFERRED TO ANOTHER JURISDICTION ARE NOT INCLUDED. AN OFFENDER MAY BE RELEASED MULTIPLE TIMES BUT IS ONLY COUNTED ONCE PER RELEASE YEAR.

## OFFENDERS ARE TRACKED FOR A PERIOD OF TIME FROM DATE OF RELEASE BASED ON THE YEAR OF RETURN:

1st Year Returns: 12 months 2nd Year Returns: 24 months 3rd Year Returns: 36 months 4th Year Returns: 48 months 5th Year Returns: 60 months

	Total Releases	1st Year Returns	%	2nd Year Returns	%	3rd Year Returns	%	4th Year Returns	%	5th Year Returns	%
2008	12,846	2,141	16.7%	3,676	28.6%	4,733	36.8%	5,375	41.8%	5,831	45.4%
2009	12,938	2,087	16.1%	3,729	28.8%	4,625	35.7%	5,197	40.2%	5,623	43.5%
2010	14,760	2,265	15.3%	4,229	28.7%	5,231	35.4%	5,895	39.9%	6,354	43.0%
2011	14,218	2,249	15.8%	4,188	29.5%	5,174	36.4%	5,848	41.1%	6,300	44.3%
2012	14,487	2,343	16.2%	4,254	29.4%	5,249	36.2%	5,877	40.6%	6,323	43.6%
2013	15,246	2,453	16.1%	4,393	28.8%	5,346	35.1%	6,040	39.6%	6,512	42.7%
2014	15,030	2,317	15.4%	4,058	27.0%	5,126	34.1%	5,841	38.9%	6,278	41.8%
2015	14,824	2,194	14.8%	4,193	28.3%	5,360	36.2%	6064	40.9%	6,448	43.5%
2016	13,326	2,045	15.3%	3,738	28.1%	4,749	35.6%	5,225	39.2%	5,496	41.2%
2017	14,460	2,077	14.4%	3,943	27.3%	4,867	33.7%	5,371	37.1%	5,834	40.3%
2018	13,150	1,919	14.6%	3,339	25.4%	4,017	30.5%	4,594	34.9%		
2019	12,973	1,690	13.0%	2,952	22.8%	3,925	30.3%				
2020	10,693	1,211	11.3%	2,509	23.5%						
2021	9,360	1,288	13.8%								

	1st Year	2nd Year	3rd Year	4th Year	5th Year	
	(2021)	(2020)	(2019)	(2018)	(2017)	
	PERCENT	RETURNED BY CURREI	NT OFFENDER CLASS	(Based on Last Full \	rear's Returns)	
1ST OFFENDER:	7.7%	6.4%	5.7%	4.5%	4.7%	
2ND OFFENDER:	16.4%	17.3%	15.0%	17.4%	16.1%	
3RD OFFENDER:	22.7%	24.4%	21.5%	23.9%	24.0%	
4TH OFFENDER+:	53.2%	51.8%	57.7%	54.3%	55.2%	
UNKNOWN:	0.0%	0.0%	0.0%	0.0%	0.0%	

STATE OFFENDERS RELEASED FROM ADULT INSTITUTIONS, LOCAL FACILITIES, AND WORK RELEASE CENTERS.

## **RECIDIVISM IN ADULT CORRECTIONS** (TOTAL POPULATION - AGE)

June 22, 2023

RECIDIVISM: RETURN TO CUSTODY FOLLOWING CONVICTION FOR A NEW FELONY OR TECHNICAL REVOCATION OF SUPERVISION AFTER HAVING BEEN RELEASED FROM INCARCERATION THROUGH COMPLETED SENTENCE, RELEASED ON PAROLE, CONDITIONAL RELEASE, OR SPLIT PROBATION SENTENCE. OFFENDERS RELEASED TO A DETAINER. RELEASED IN ERROR, DECEASED, OR TRANSFERRED TO ANOTHER JURISDICTION ARE NOT INCLUDED. AN OFFENDER MAY BE RELEASED MULTIPLE TIMES BUT IS ONLY COUNTED ONCE PER RELEASE YEAR.

## OFFENDERS ARE TRACKED FOR A PERIOD OF TIME FROM DATE OF RELEASE BASED ON THE YEAR OF RETURN:

1st Year Returns: 12 months 2nd Year Returns: 24 months 3rd Year Returns: 36 months 4th Year Returns: 48 months 5th Year Returns: 60 months

	Total Releases	1st Year Returns	%	2nd Year Returns	%	3rd Year Returns	%	4th Year Returns	%	5th Year Returns	%
2008	12,846	2,141	16.7%	3,676	28.6%	4,733	36.8%	5,375	41.8%	5,831	45.4%
2009	12,938	2,087	16.1%	3,729	28.8%	4,625	35.7%	5,197	40.2%	5,623	43.5%
2010	14,760	2,265	15.3%	4,229	28.7%	5,231	35.4%	5,895	39.9%	6,354	43.0%
2011	14,218	2,249	15.8%	4,188	29.5%	5,174	36.4%	5,848	41.1%	6,300	44.3%
2012	14,487	2,343	16.2%	4,254	29.4%	5,249	36.2%	5,877	40.6%	6,323	43.6%
2013	15,246	2,453	16.1%	4,393	28.8%	5,346	35.1%	6,040	39.6%	6,512	42.7%
2014	15,030	2,317	15.4%	4,058	27.0%	5,126	34.1%	5,841	38.9%	6,278	41.8%
2015	14,824	2,194	14.8%	4,193	28.3%	5,360	36.2%	6064	40.9%	6,448	43.5%
2016	13,326	2,045	15.3%	3,738	28.1%	4,749	35.6%	5,225	39.2%	5,495	41.2%
2017	14,460	2,077	14.4%	3,943	27.3%	4,867	33.7%	5,371	37.1%	5,834	40.3%
2018	13,150	1,919	14.6%	3,339	25.4%	4,015	30.5%	4,594	34.9%		
2019	12,974	1,690	13.0%	2,951	22.7%	3,925	30.3%				
2020	10,694	1,207	11.3%	2,509	23.5%						
2021	9,360	1,288	13.8%								

	1st Year	2nd Year	3rd Year	4th Year	5th Year					
	(2021)	(2020)	(2019)	(2018)	(2017)					
	PERCENT RETURNED WITHIN EACH RELEASE AGE GROUP (Based on Last Full Year's Returns)									
<=16	0.0%	0.0%	0.0%	0.0%	0.0%					
17	0.0%	0.0%	0.0%	0.0%	0.0%					
18	0.0%	0.1%	0.1%	0.2%	0.1%					
19 - 20	0.3%	0.6%	0.9%	0.9%	1.2%					
21 - 24	1.3%	2.6%	3.8%	4.5%	5.6%					
25 - 29	2.2%	4.6%	6.5%	8.2%	8.8%					
30 - 34	2.2%	5.0%	5.9%	7.6%	8.3%					
35 - 39	1.9%	4.1%	5.4%	6.5%	7.0%					
40 - 44	1.4%	2.5%	3.0%	3.5%	3.8%					
45 - 49	0.8%	1.4%	2.1%	2.7%	2.9%					
50 - 54	0.6%	1.0%	1.5%	1.7%	2.1%					
55+	0.6%	0.9%	1.3%	1.4%	1.5%					

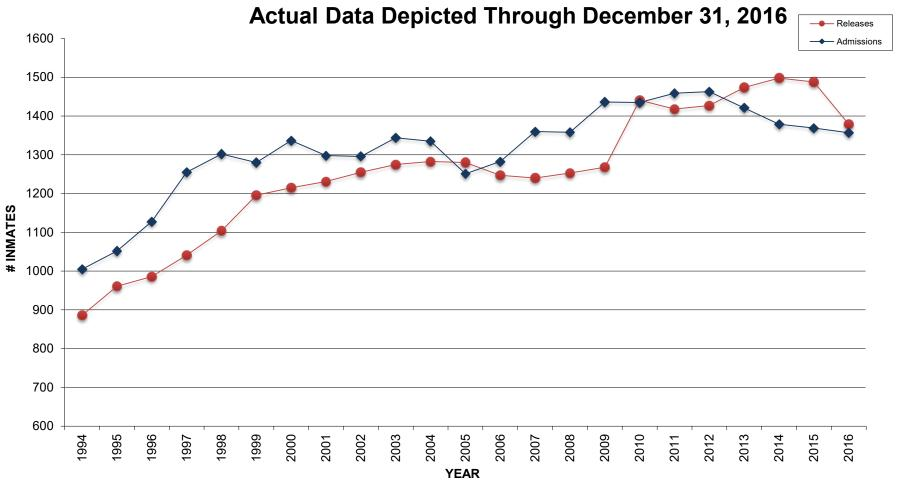
STATE OFFENDERS RELEASED FROM ADULT INSTITUTIONS, LOCAL FACILITIES, AND WORK RELEASE CENTERS. AGE AT TIME OF RELEASE.

# Department of Public Safety and Corrections INCARCERATION ONLY : Admissions/Releases Comparison 1994-2022

April   March   Marc						0,410_		NONLY	. ,	010110/1	10.000	o oo,	Jui 10011						
April   Color   Colo																			
Second   Property	lan																		
March   1989   999   168																			
May   1.05																			287
	Apr	923	861	62	1095	932	163	1139	997	142	1332	1036	296	1401	1085	316	1316	1194	122
10	_																		205
Aug 2008 870 60 120 1116 500 120 1105 1105 100 100 100 100 100 100 100																			59
Sept																			
Column   C																			
Nov   1908   075   081   0303   1202   178   1918   0818   59   1007   1919   38   1202   1908   190   1910   1110   1317   1711   1717																			
Total   1906   1907   1907   1907   1907   1907   1908	Nov																		103
2006   2007   2008   2009	Dec	813	943	-130	833	990	-157	1105	949	156	1075	1151	-76	1236	1176	60	1009	1140	-131
May   Column   Colu	TOTAL	12064	10637	1427	12628	11527	1101	13530	11837	1693	15056	12495	2561	15628	13248	2380	15361	14351	1010
May   Column   Colu			2000			2001			2002			2003			2004			2005	
Page		admits		net total	admits		net total	admits		net total	admits		net total	admits		net total	admits		net total
Mary																			153
Apr																			-96
May   1437   1262   196   1437   1712   229   1388   1291   1379   1370   1211   150   1390   1310   183   1504   1200   201																			
July   1208   1231   67   1247   1313   68   1344   1465   127   1208   150   1308   1313   4.6   1217   1208   3.8     July																			148
Mary   1455   1256   216   136   126   126   136   126   126   136   126   136   126   136   126   136   126   136   126   1																			-81
May   1440   1256   1400   1399   1276   159   1299   1291   18		1453	1235				97						-2			186	1501		222
Not   1222   1221																			-612
Dec   1053   1157   1146   1056   1218   2110   1158   11596   11596   11596   11596   11597   11796   11596   11596   11597   11796   11596   11596   11597   11796   11596   11596   11597   11796   11596				109															
				1 1 1 1 1 1 1 1															
Agric   Policy   Agric   Agr	TOTAL																		-324
					a dunita			a dunita			a dunita			a dusita			a dunita		
Fab	Jan																		
Apr 1125   1280   -155   1333   1214   139   1423   1283   160   1441   1328   113   1422   1494   -72   1443   1428   28    May 1440   1268   168   1520   1222   288   1327   1194   133   1445   1224   1291   1410   1510   1565   -55   1495   1415   1485   1415    Jun 1 303   1241   62   1300   1243   67   1302   1199   1398   1267   129   1391   1400   1-18   1396   1428   130    Jun 1 1903   1242   67   1202   1274   1286   1190   138   1451   1241   210   1480   1266   223   1308   14138   -130   13149   1388   -44    Aug 1 520   1222   291   1522   1293   239   1557   1317   240   1607   1242   365   1571   1397   240   1606   1339   239    Spp 1 334   1245   1399   1393   1332   1315   168   1133   1231   -96   1557   1241   230   1480   232   239   1557   1317   240   1607   1242   365   1671   1397   240   1607   1242    Oct 1 392   1249   1440   1458   1301   247   1587   1290   297   1490   1202   207   1510   1832   -322   1510   1492   1492    Oct 1 392   1249   1440   1458   1305   1475   1458   1265   1500   2173   1398   2373   1472   1412   1440   1338   1373   1398    Occ 1 966   1322   -336   1040   1225   -167   1127   1345   -222   1090   1276   -770   1232   1490   -255   1122   1416   -238    Occ 1 966   1322   -336   1040   1225   -167   1127   1345   -222   1090   1276   -770   1235   1400   -255   1122   1416   -238    Occ 1 976   1422   1574   1322   1445   1450   152   1460   1525   15002   1273   1723   1274   1278   1479   1278    Admits 1 elasses Instituti All 1445   1440   152   1460   1420	Feb																		93
May   1440   1283   186   1520   1232   288   1327   1194   1333   1445   1224   221   1510   1565   .55   1495   .1415   1895   .1415   .14	Mar	1449	1221		1480	1309			1246		1572	1248	324	1558	1346		1497	1440	57
																			20
Mary																			
Sep																			236
Nov   1276   1202   74   1202   1305   -103   1099   1218   -119   1371   1339   32   1272   1421   -149   1338   1373   32   32   32   32   32   32   32																			291
Dec   996																			18
	TOTAL	13401	14330	443	10303	14073	1404	10233	15052	1200	17257	10214	2023	17 107	17233	-100	17511	17010	433
Jan																			
Feb	lan																		
Mar         1672         1464         208         1369         1426         -57         1385         1467         -82         1668         1558         110         1396         1386         10         1527         1411         116           Apr         1393         1410         -17         1510         1398         142         1460         7         1550         -71         1318         1403         -85         1242         1409         -167           May         1687         1469         218         1562         1538         24         1467         1460         7         1279         1522         -225         1448         1423         75         1448         1306         -88           Jul         1317         1413         -96         1366         1572         -206         1459         1510         -51         1359         1439         -80         1340         1437         -97         1163         1369         40         1431         1437         -97         1163         1437         78         145         1437         78         155         1437         78         155         1437         78         155         1437         78	Feb																		-42
May   1687   1469   218   1562   1538   24   1467   1460   7   1297   1522   -225   1498   1423   75   1448   1360   86	Mar																		116
Jun   1386   1493   -107   1278   1472   -194   1258   1511   -253   1388   1606   -218   1306   1437   -131   1372   1460   -86	Apr	1393	1410	-17	1510	1398	112	1456	1485	-29	1479	1550	-71	1318	1403	-85	1242	1409	-167
Jul   1317	May																		88
Aug   1515																			-88
Sep																			
Oct         1571         1442         129         1586         1555         31         1442         1636         -194         1388         1419         -31         1391         1326         65         1425         1154         277           Nov         1298         1394         -96         1251         1394         -143         1118         1498         -380         1212         1380         -168         1159         1357         -198         1400         3221         -1821           Dec         1081         1448         -367         1121         1425         -304         1154         1607         -453         1155         1448         -293         1098         1312         -214         1164         1355         -191           TOTAL         17552         1712         430         17053         17690         -637         16543         17972         -1429         16431         17850         -1419         16278         16510         -232         16443         18110         -1667           Jun         1420         201         2020         2021         2022         70         1419         16278         16453         18110         -1667	Sep																		227
Dec   1081   1448   -367   1121   1425   -304   1154   1607   -453   1155   1448   -293   1098   1312   -214   1164   1355   -191																			271
Total   17552   17122   430   17053   17690   -637   16543   17972   -1429   16431   17850   -1419   16278   16510   -232   16443   18110   -16678	Nov																		-1821
2018   2018   2019   2020   2021   2022   2028   2029	Dec																		-191
Jam         release         net total         admits         release         net total         net total      <	TOTAL	17552	17122	430	17053	17690	-03/	10043	1/9/2	-1429	10431	17850	-1419	16278	10510	-232	10443	18110	-1007
Jan         1210         1288         -78         1474         1536         -62         1434         1436         -2         930         1028         -98         985         1026         -41         35639         26673         8966           Feb         1226         1342         -116         1377         1402         -25         1140         1233         -93         879         898         -19         1191         952         239         32917         31452         1466           Mar         1399         1461         -62         1283         1533         -250         870         1416         -546         1185         1189         -4         1281         1088         193         36972         33337         3633           Apr         1388         1490         -102         1343         1438         -95         302         1336         -1034         1095         1132         -37         1190         1111         79         34731         33090         1641           Jun         1168         1499         -330         1462         -193         743         1134         -391         1029         1059         -30         1119         1177																			
Feb         1226         1342         -116         1377         1402         -25         1140         1233         -93         879         898         -19         1191         952         239         32917         31452         1465           Mar         1399         1461         -62         1283         1533         -250         870         1416         -546         1185         1189         -4         1281         1088         193         36972         33337         3635           Apr         1388         1490         -102         1343         1438         -95         302         1336         -1034         1095         1132         -37         1190         1111         79         34731         33090         1641           May         1487         1476         11         1498         1480         18         468         1432         -964         1088         1034         54         1289         1088         201         36790         33325         3465           Jul         1309         1511         -202         1171         1390         -219         848         934         -86         994         1044         -50         997																			
Mar         1399         1461         -62         1283         1533         -250         870         1416         -546         1185         1189         -4         1281         1088         193         36972         33337         3635           Apr         1388         1490         -102         1343         1438         -95         302         1336         -1034         1095         1132         -37         1190         1111         79         34731         33090         1641           May         1487         1476         11         1498         1480         18         468         1432         -964         1088         1034         54         1289         1088         201         36790         33325         3465           Jul         1168         1498         -330         1269         1462         -193         743         1134         -391         1029         1059         -30         1119         1177         -58         26107         27194         -1087           Jul         1309         1511         -202         1171         1390         -219         848         934         -86         994         1044         -50         997																			
Apr         1388         1490         -102         1343         1438         -95         302         1336         -1034         1095         1132         -37         1190         1111         79         34731         33090         1641           May         1487         1476         11         1498         1480         18         468         1432         -964         1088         1034         54         1289         1088         201         36790         33325         3465           Jun         1168         1498         -330         1269         1462         -193         743         1134         -391         1029         1059         -30         1119         1177         -58         26107         27194         -1087           Jul         1309         1511         -202         1171         1390         -219         848         934         -86         994         1044         -50         997         1109         -112         26259         27268         -1008           Aug         1592         1468         124         1494         1377         117         649         937         -288         937         1006         -69         1384																			
May         1487         1476         11         1498         1480         18         468         1432         -964         1088         1034         54         1289         1088         201         36790         33325         3465           Jun         1168         1498         -330         1269         1462         -193         743         1134         -391         1029         1059         -30         1119         1177         -58         26107         27194         -1087           Jul         1309         1511         -202         1171         1390         -219         848         934         -86         994         1044         -50         997         1109         -112         26259         27268         -1005           Aug         1592         1468         124         1494         1377         117         649         937         -288         937         1006         -69         1384         1130         254         30004         26969         3038           Sep         1308         1349         -41         1442         1325         117         838         985         -147         978         1059         -81         1351																			1641
Jul         1309         1511         -202         1171         1399         -219         848         934         -86         994         1044         -50         997         1109         -112         26259         27268         -1005           Aug         1592         1468         124         1494         1377         117         649         937         -288         937         1006         -69         1384         1130         254         3004         26969         3035           Sep         1308         1349         -41         1442         1325         117         838         985         -147         978         1059         -81         1351         1195         156         28109         26168         1941           Oct         1541         1449         92         1521         1414         107         877         1084         -207         995         1022         -27         1316         1201         115         28865         27721         1144           Nov         1179         1369         -190         1173         1250         -77         752         955         -203         1048         969         79         1095         <	May		1476	11	1498			468	1432	-964	1088	1034	54	1289	1088		36790		3465
Aug         1592         1468         124         1494         1377         117         649         937         -288         937         1006         -69         1384         1130         254         3004         26969         3035           Sep         1308         1349         -41         1442         1325         117         838         985         -147         978         1059         -81         1351         1195         156         28109         26168         1941           Oct         1541         1449         92         1521         1414         107         877         1084         -207         995         1022         -27         1316         1201         115         28665         27721         1144           Nov         1179         1369         -190         1173         1250         -77         752         955         -203         1048         969         79         1095         1032         63         24419         28156         -3737           Dec         1187         1331         -144         1203         1245         -42         769         1099         -330         1036         1143         -107         980																			-1087
Sep         1308         1349         -41         1442         1325         117         838         985         -147         978         1059         -81         1351         1195         156         28109         26168         1941           Oct         1541         1449         92         1521         1414         107         877         1084         -207         995         1022         -27         1316         1201         115         28865         27721         1144           Nov         1179         1369         -190         1173         1250         -77         752         955         -203         1048         969         79         1095         1032         63         24419         28156         -3737           Dec         1187         1331         -144         1203         1245         -42         769         1099         -330         1036         1143         -107         980         1266         -286         21942         26842         -4900																			-1009
Oct         1541         1449         92         1521         1414         107         877         1084         -207         995         1022         -27         1316         1201         115         28865         27721         1144           Nov         1179         1369         -190         1173         1250         -77         752         955         -203         1048         969         79         1095         1032         63         24419         28156         -3737           Dec         1187         1331         -144         1203         1245         -42         769         1099         -330         1036         1143         -107         980         1266         -286         21942         26842         -4900																			
Nov         1179         1369         -190         1173         1250         -77         752         955         -203         1048         969         79         1095         1032         63         24419         28156         -3737           Dec         1187         1331         -144         1203         1245         -42         769         1099         -330         1036         1143         -107         980         1266         -286         21942         26842         -4900																			
Dec 1187 1331 -144 1203 1245 -42 769 1099 -330 1036 1143 -107 980 1266 -286 21942 26842 -4900	Nov																		-3737
TOTAL 15994 17032 -1038 16248 16852 -604 9690 13981 -4291 12194 12583 -389 14178 13375 803 362754 348195 14558	Dec																		-4900
		15004	17032	-1038	16248	16852		9690	13981	-4291	12194	12583	-389	14178	13375	803	362754	348195	14559

## INCARCERATION ONLY: ADMISSIONS/RELEASES COMPARISON (Yearly Average)

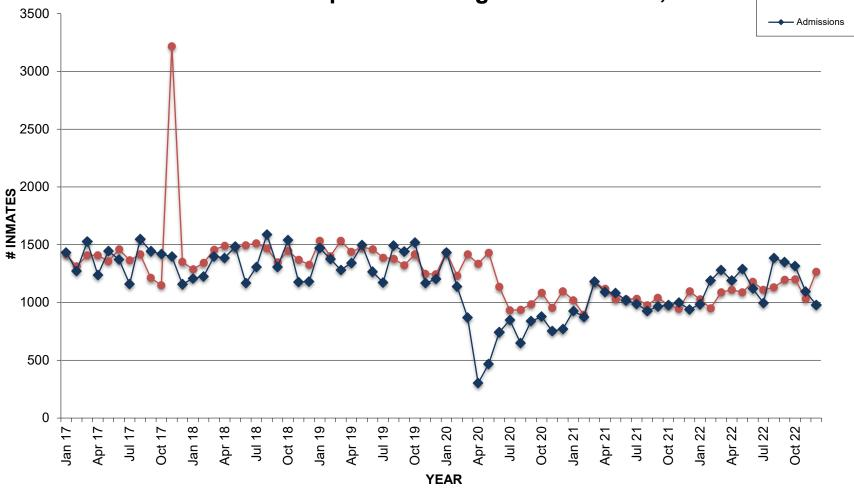
FOR 1994 - 2016



## INCARCERATION ONLY: ADMISSIONS/RELEASES **COMPARISON** FOR 2016 - 2022

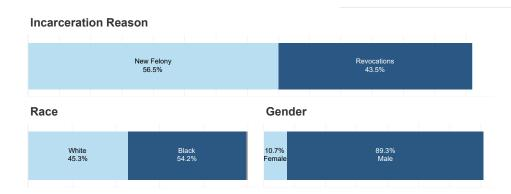






## **Louisiana Dept. of Corrections Admissions Dashboard**





# Parish of Commitment 41.4% 41.4% 4.0% 9.0% 4.4% 5.3% 6.9% 3.3% 1.8% 4.9% 3.7% 3.9% 3.2% 5.3% 3.0% 1.8% 4.9% 3.7% 3.9% 3.0% 5.3% 5.3% 3.0% 5.3% 5.3% 5.3% 5.3% 5.3% 3.0%

# Select a parish to add it to the Parish of Commitment chart SELECT A PARISH

# Age at Admission 2,235 2,639 2,493 2,036 1,159 797 549 459 50 9 1,159 9 1,159 797 549 459 50

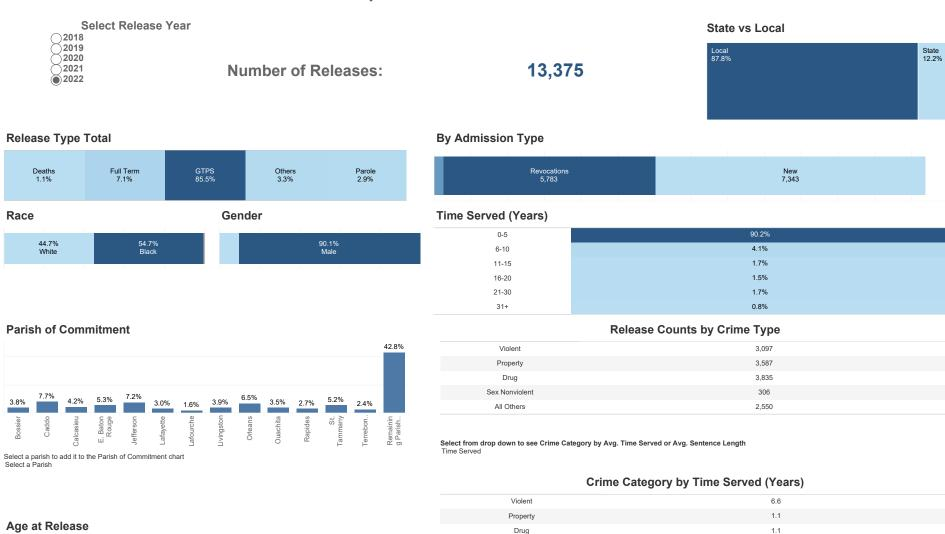
## Length to Serve (Months)

	Avg. Length to Diminution of Sent.	Avg. Length to Full Term Date	Avg. Length to Parole Eligbility	Select to see Lengths by Admission Reason
Violent	46.15	85.42	43.16	
Property	11.37	41.46	8.51	✓ New Felony ✓ Revocations
Drug	11.24	41.21	8.58	✓ Unknown
Sex NonViolent	27.09	97.88	59.08	
All Others	12.44	44.27	9.65	
Overall Average	19.09	54.11	17.39	

## Incarceration Reason by crime type

	New Felony	Revocation New Felony	Revocation Pending Charge	Technical Revocation	Grand Total
All Others	1,761	159	265	352	2,537
Drug	2,063	481	480	971	3,996
Property	1,661	585	641	855	3,742
Sex NonViolent	363	18	9	39	429
Violent	2,163	415	430	466	3,474
Grand Total	8,011	1,658	1,825	2,683	14,178

## Louisiana Dept. of Corrections Release Dashboard



Sex Nonviolent

All Others

128

5.0

1.1

3.8%

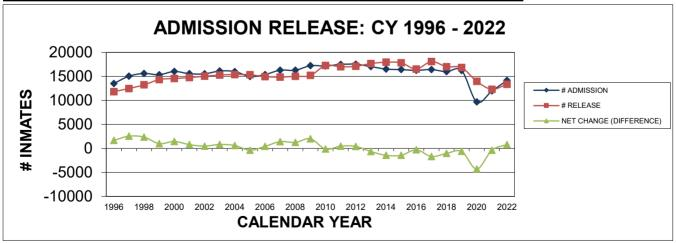
1.955

110

19

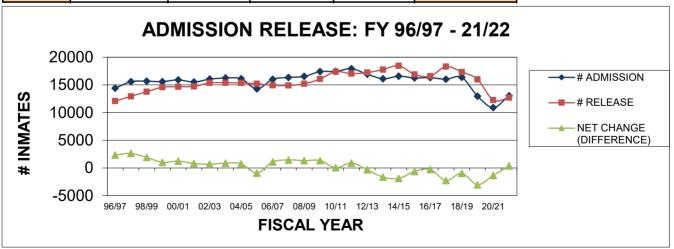
# **DEPARTMENT OF PUBLIC SAFETY AND CORRECTIONS ADMISSIONS/RELEASES COMPARISON CY 1996-Current**

CALENDAR					NET CHANGE
YEAR	# ADMISSION	% CHANGE	# RELEASE	% CHANGE	(DIFFERENCE)
1996	13530	7.14%	11837	2.69%	1693
1997	15056	11.28%	12495	5.56%	2561
1998	15628	3.80%	13248	6.03%	2380
1999	15361	-1.71%	14351	8.33%	1010
2000	16046	4.46%	14580	1.60%	1466
2001	15573	-2.95%	14768	1.29%	805
2002	15548	-0.16%	15054	1.94%	494
2003	16133	3.76%	15296	1.61%	837
2004	16025	-0.67%	15401	0.69%	624
2005	15006	-6.36%	15365	-0.23%	-359
2006	15401	2.63%	14958	-2.65%	443
2007	16309	5.90%	14875	-0.55%	1434
2008	16295	-0.09%	15032	1.06%	1263
2009	17237	5.78%	15214	1.21%	2023
2010	17187	-0.29%	17295	13.68%	-108
2011	17511	1.89%	17018	-1.60%	493
2012	17552	0.23%	17122	0.61%	430
2013	17053	-2.84%	17690	3.32%	-637
2014	16543	-3.08%	17972	1.59%	-1429
2015	16431	-0.68%	17850	-0.68%	-1419
2016	16278	-0.94%	16545	-7.31%	-267
2017	16443	1.00%	18110	9.46%	-1667
2018	15994	-2.81%	17032	-5.95%	-1038
2019	16248	1.56%	16852	-1.06%	-604
2020	9690	-67.68%	13981	-17.04%	-4291
2021	11975	19.08%	12331	-11.80%	-356
2022	14178	15.54%	13375	8.47%	803
TOTAL	422231		415647		6584
AVG					700.20



# DEPARTMENT OF PUBLIC SAFETY AND CORRECTIONS ADMISSIONS/RELEASES COMPARISON FY 96/97 - CURRENT

FISCAL					NET CHANGE
YEAR	# ADMISSION	% CHANGE	# RELEASE	% CHANGE	(DIFFERENCE)
96/97	14395	8.39%	12070	0.17%	2325
97/98	15567	8.14%	12934	7.16%	2633
98/99	15663	0.62%	13764	6.42%	1899
99/00	15590	-0.47%	14576	5.90%	1014
00/01	15900	1.99%	14664	0.60%	1236
01/02	15519	-2.40%	14725	0.42%	794
02/03	16033	3.31%	15352	4.26%	681
03/04	16234	1.25%	15373	0.14%	861
04/05	16098	-0.84%	15343	-0.20%	755
05/06	14279	-11.30%	15197	-0.95%	-918
06/07	16011	12.13%	14913	-1.87%	1098
07/08	16334	2.02%	14879	-0.23%	1455
08/09	16525	1.17%	15198	2.14%	1327
09/10	17396	5.27%	16059	5.67%	1337
10/11	17428	0.18%	17384	8.25%	44
11/12	17913	2.78%	17020	-2.09%	893
12/13	16916	-5.57%	17231	1.24%	-315
13/14	16106	-4.79%	17752	3.02%	-1646
14/15	16572	2.89%	18457	3.97%	-1885
15/16	16252	-1.93%	16886	-8.51%	-634
16/17	16303	0.31%	16575	-1.84%	-272
17/18	16024	-1.71%	18289	10.34%	-2265
18/19	16360	2.10%	17328	-5.25%	-968
19/20	12961	-20.78%	15988	-7.73%	-3027
20/21	10908	-33.33%	12255	-29.28%	-1347
21/22	13043	0.63%	12685	-20.66%	358
TOTAL	434179		426147		8032
AVG					1037.79



# 2022 Admissions by Parish of Conviction

Parish	Count
ACADIA	187
ALLEN	109
ASCENSION	210
ASSUMPTION	129
AVOYELLES	157
BEAUREGARD	210
BIENVILLE	69
BOSSIER	561
CADDO	1273
CALCASIEU	624
CALDWELL	90
CAMERON	12
CATAHOULA	50
CLAIBORNE	90
CONCORDIA	130
DESOTO	167
E. BATON ROUGE	758
E. CARROLL	13
E. FELICIANA	41
EVANGELINE	160
FRANKLIN	153
GRANT	172
IBERIA	223
IBERVILLE	95
JACKSON	35
JEFF DAVIS	93
JEFFERSON	982
LAFAYETTE	463
LAFOURCHE	253
LASALLE	92
LINCOLN	167
LIVINGSTON	699
MADISON	36
MOREHOUSE	75

Parish	Count
NATCHITOCHES	122
ORLEANS	524
OUACHITA	546
PLAQUEMINE	50
POINTE COUPEE	46
RAPIDES	453
RED RIVER	24
RICHLAND	120
SABINE	62
ST. BERNARD	127
ST. CHARLES	64
ST. HELENA	32
ST. JAMES	45
ST. JOHN-BAPTIST	78
ST. LANDRY	196
ST. MARTIN	123
ST. MARY	190
ST. TAMMANY	751
TANGIPAHOA	400
TENSAS	17
TERREBONNE	425
UNION	80
VERMILION	166
VERNON	129
W. BATON ROUGE	232
W. CARROLL	51
W. FELICIANA	22
WASHINGTON	233
WEBSTER	186
WINN	76
Unknown	30
	14178

# 2022 Releases by Parish of Conviction

Parish	Count
ACADIA	171
ALLEN	99
ASCENSION	185
ASSUMPTION	108
AVOYELLES	154
BEAUREGARD	157
BIENVILLE	60
BOSSIER	514
CADDO	1036
CALCASIEU	560
CALDWELL	58
CAMERON	6
CATAHOULA	63
CLAIBORNE	62
CONCORDIA	105
DESOTO	111
E. BATON ROUGE	705
E. CARROLL	10
E. FELICIANA	29
EVANGELINE	163
FRANKLIN	143
GRANT	155
IBERIA	203
IBERVILLE	85
JACKSON	40
JEFF DAVIS	70
JEFFERSON	966
LAFAYETTE	398
LAFOURCHE	215
LASALLE	81
LINCOLN	146
LIVINGSTON	523
MADISON	31
MOREHOUSE	72

Parish	Count
NATCHITOCHES	84
ORLEANS	872
OUACHITA	472
PLAQUEMINE	43
POINTE COUPEE	42
RAPIDES	365
RED RIVER	24
RICHLAND	112
SABINE	58
ST. BERNARD	96
ST. CHARLES	67
ST. HELENA	20
ST. JAMES	32
ST. JOHN-BAPTIST	67
ST. LANDRY	202
ST. MARTIN	109
ST. MARY	178
ST. TAMMANY	699
TANGIPAHOA	359
TENSAS	15
TERREBONNE	323
UNION	98
VERMILION	145
VERNON	113
W. BATON ROUGE	164
W. CARROLL	47
W. FELICIANA	28
WASHINGTON	245
WEBSTER	211
WINN	67
Unknown	534
Total	13375